

CMC 356

The Universal Relay Test Set and Commissioning Tool



Universal relay test set and commissioning tool


The CMC 356 is the top choice for applications which require the highest level of versatility, output amplitude, and power. It has six powerful current sources, with great dynamic range, making the test set a universal solution for testing all generations and types of protection relays – from high burden electromechanical to IEC 61850 compatible relays.

Commissioning engineers will particularly appreciate its ability to validate the correct wiring of current transformers, as well as ratio measurements through primary injection of high currents up to 128 A.

Safe and future-proof

The six current and four voltage output channels of the CMC 356 are continuously and independently adjustable in amplitude, phase and frequency. All outputs are protected against over-temperature, accidental short-circuits, external high-voltage transient signals and are monitored in case of overload.

The integrated network interface supports comprehensive testing in IEC 61850 environments using optional GOOSE simulation and subscription as well as Sampled Values simulation functionality. It is also possible to retrieve, evaluate and log the IED Client/Server SCADA communication according to IEC 61850.





Varied applications

By utilizing the EnerLyzer software option, the ten binary inputs of the CMC 356¹ can also function as analog measurement inputs. The test set can then be used as a portable 10-channel multimeter, transient and trend recorder, harmonic signal analyzer and much more.

Up to 12 independent channels of low-level signals are available on the rear of the test set, which can be used to test relays with non-conventional sensor inputs (for example, Rogowski coils) or to control external amplifier units.

4 x binary outputs

Option ELT-1: DC measuring inputs (0 ... 10 V and 0 ... 20 mA)

10 x multifunctional inputs Option ELT-1: analog measurement, EnerLyzer

16.8 kg / 37.0 lbs 450 x 145 x 390 mm / 17.7 x 5.7 x 15.4 in

¹ When equipped with the ELT-1 hardware option

Connectivity options

The CMC 356 is designed to work with OMICRON's most powerful software tools. Users can control the test set using either a Windows PC/laptop or an Android tablet and connect via Ethernet/USB cable or Wi-Fi (through the optional mini wireless USB adapter).

Time synchronized applications according to IEEE 1588 are possible, for example, via CMGPS 588. The GPS controlled time reference with integrated antenna works as a Precision Time Protocol (PTP) grandmaster clock and is optimized for outdoor usage.

Organize your tests

For centralized planning, tracking and managing of all engineering, testing and maintenance activities in the power industry, the ADMO software² ensures that the workflows of asset and operations managers, testers, and protection engineers are structured and coordinated. Key data will be kept up-to-date and are available to all employees at all times.

Your benefits

- > Powerful current sources for testing high-burden electromechanical relays
- > High current amplitudes for 5 A relay testing
- > High accuracy and versatility for testing digital and static relays of all types
- Integrated network interface for testing IEC 61850 IEDs

www.omicronenergy.com/CMC356

² ADMO light is included with every Test Universe package

Control options tailored to your needs



Manual settings-based testing with CMControl



CMControl P is the entry-level CMC operation platform specifically designed for easy manual settings-based testing of protection and measurement devices.

- > Simple and fast testing with intuitive user guidance
- > Reduced testing efforts, increased productivity
- > No special training required

www.omicronenergy.com/cmcontrol

"... fast and easy manual testing with low initial effort"

Advanced settings-based testing with Test Universe



Test Universe is made for advanced testing and offers a wide range of application-optimized test modules. Customized templates allow users to achieve a high degree of automation and standardization.

- > Fully automated settings-based protection testing
- > Flexible test plans
- > Function specific modules

www.omicronenergy.com/testuniverse

"... frequent and recurring testing, a wide application range and great depth of testing"

Innovative system-based testing with RelaySimTest



The innovative system-based testing approach of **RelaySimTest** allows the verification of the whole protection system with a higher testing quality than ever before.

- > Logic and scheme testing with outstanding troubleshooting capabilities
- > Supports easy end-to-end testing
- > Independent of relay type and settings


www.omicronenergy.com/relaysimtest

"... logic testing, scheme testing and troubleshooting tasks"



Achieve the highest level of system reliability **using a combination** of settings-based and system-based testing.







Use the full potential of your CMC with ...



... Protection Testing Library (PTL)

The PTL provides predefined test templates for more than 400 protection relays from various manufacturers. The templates can be adapted and extended. Studies have shown that utilizing fully automated templates can **reduce testing time by up to 70%**, compared to manual testing.

- > Saves time and effort compared to manual creation of test plans
- > Manual or automatic transfer of relay settings directly from the relay manufacturer's software
- > Test templates and relay parameter converters (XRIO) customizable for individual requirements

www.omicronenergy.com/ptl



... EnerLyzer

EnerLyzer transforms a CMC into a multifunctional measuring, transient recording, and analysis device. A CMC test set with EnerLyzer can be used for conventional testing and for measuring simultaneously.

- > Troubleshooting during commissioning or maintenance testing of protective devices
- > Recording of transients during switching operations
- > Analysis of transformer inrush events (for example, analysis of harmonics to adjust the blocking)

www.omicronenergy.com/enerlyzer

Testing software packages and add-ons

A wide range of testing software is available consisting of Test Universe modules and additional tools. We have bundled typical testing requirements into useful software packages, but each package can of course be adapted to individual needs.

	Essential offers a good introduction with basic functions and modules; can serve as a base for custom compiled packages		Packages				Add-ons				
	Standard contains all modules that are typically used for settings-based testing of protection devices								ng	-	peou
	Enhanced		, specifically extended by functions for system-based testing and ulation as well as for free programming						nent ıt Testi	Basic	Advai
	Complete		ctions and software modules that are offered for controlling CMC	Essential	Standard	Enhanced	Complete		Measurement Equipment Testing	IEC 61850 Basic	IEC 61850 Advanced
	OMICRON Co	ontrol Center ¹	Automation tool, document-oriented test plan, template and report form					Ť			\exists
	QuickCMC		Convenient manual testing in the Test Universe environment					†			\neg
	State Sequen	cer	Determining operating times and logical timing relations by state-based sequences					+			\exists
	TransPlay		Playback of COMTRADE files, recording of binary input status					\top			
	Harmonics		Generation of signals with superimposed harmonics					\top			\neg
	CB Configura	tion	Module for setting the CB simulation	•				Ť			\neg
	Ramping		Determining magnitude, phase, and frequency thresholds by ramping definitions					Ť			\exists
	Pulse Rampin	ıg	Determining magnitude, phase, and frequency thresholds by ramping definitions					T			\neg
	Overcurrent ²		Automatic testing of positive/negative/zero sequence overcurrent characteristics					T			
	Distance		Impedance element evaluations using single-shot definitions in the Z-plane					T			\Box
es	Advanced Distance		Impedance element evaluations using automatic testing modes					T			
npo	VI Starting		Testing of the voltage dependent overcurrent starting function of distance relays					†			\exists
Ĕ	Autoreclosure		Testing of the autoreclosure function with integral fault model					\top			\neg
srse	Single-Phase	Differential	Single-phase tests of the operating characteristic and the inrush blocking					Ť			\neg
est Universe module	Advanced Differential		Comprehensive three-phase differential relay testing (four modules)					Ť			\neg
בָּר	Annunciation Checker		Verification of the correct marshalling and wiring of protection devices					Ť			\neg
es	Power		Testing with visualization and assessment in the P-Q plane (basic)					T			\neg
	Advanced Power		Testing with visualization and assessment in the P-Q plane (enhanced)					T			
	Advanced TransPlay		Playback and processing of COMTRADE, PL4, or CSV files					T			\Box
	Transient Ground Fault ³		Simulation of ground-faults in isolated or compensated networks					T			
	Synchronizer		Automatic testing of synchronizing devices and synchro-check relays					T			
	Meter		Testing of single and multifunction energy meters					Т			\Box
	Transducer		Testing of measurement transducers								\Box
	PQ Signal Ger	nerator	Simulation of power quality phenomena according to IEC 61000-4-30 and IEC 62586								\Box
	IEC 61850 Cli	ent/Server	Automatic SCADA testing in accordance with IEC 61850					T			
	GOOSE Configuration		Testing with GOOSE according to IEC 61850					T			
	Sampled Valu	ues Configuration	Testing with Sampled Values according to IEC 61850-9-2 ("9-2 LE") and IEC 61869-9								
	CMControl P App		Quick and easy manual testing of protection and measurement devices								
SIC	RelaySimTest ³		System-based protection testing by simulating realistic power system events								\Box
to	CM Engine		Programming interface for controlling CMC test sets with user specific software					Ť			\neg
Additional tools	EnerLyzer / EnerLyzer Live		Analog measurements and transient recording with CMC test sets					\dagger			\neg
ij	TransView		Transient signal analysis for COMTRADE files					\dagger			\neg
\dc	ADMO light ⁴		Asset and maintenance management for protection systems					\top			\exists
1	IEDScout		Universal software tool for working with IEC 61850 IEDs					\top			
								_			

Contained in all packages: Binary I/O Monitor, AuxDC Configuration, ISIO Connect (for ISIO 200), Polarity Checker (for CPOL2).

Contained

□ Optionally available

¹ Includes licenses for Pause Module, ExeCute, TextView

² Includes license for Overcurrent Characteristics Grabber

 $^{^{\}rm 3}$ RelaySimTest license also includes the licenses for Transient Ground Fault and NetSim

⁴ ADMO light is limited to 50 assets but can be upgraded to a full ADMO version at any time



CMC 356 accessories

The following accessories are included with the CMC 356 standard delivery but can also be ordered separately.

	Description	Order No.
	Country-specific power cord 2.5 m / 8.2 ft	
OMICRON	Ethernet patch cable 1.5 m / 4.9 ft	VEHK0022
	Ethernet patch cable 3 m / 9.8 ft	VEHK0622
	USB connection cable 2 m / 6.6 ft	VEHK0025
	Leads with 4 mm safety plugs (6 x red, 6 x black) 2 m / 6.6 ft	VEHK0112
	Flexible terminal adapters (12 x black)	VEHS0009
	Flexible test lead adapters with retractable sleeve (6 x red, 6 x black)	VEHK0024
	Grounding cable with battery clamp and M6 cable lug 6 m / 19.7 ft	VEHK0615
	Soft bag	VEHP0012

Optional accessories¹

	Description	Order No.
	CMC wiring accessory package For connecting test objects to CMC test sets, consisting of:	VEHZ0060
	12 flexible test lead adapters with retractable sleeve for connections to non-safety sockets 4 flexible jumpers for paralleling current outputs or shorting neutrals of binary inputs 8 crocodile clips for contacting pins or screw bolts 12 flexible terminal adapters for screw-type terminals 20 cable lug adapters for M4 (0.15 in) screws 10 cable lug adapters for M5 (0.2 in) screws 10 cable ties 150 mm / 5.9 in long 1 accessory bag	
TOLON	Mini wireless USB adapter For wireless control of the CMC 356. ²	VEHZ0095
	Generator combination cable Connection between the generator combination plug of the CMC 356 to the test object.	VEHK0154
CHARACI	Transport case Heavy-duty transport case with wheels and extendable handle.	VEHP0021
P	CMGPS 588 GPS controlled time reference with integrated antenna. It is optimized for outdoor usage and works as a PTP grandmaster clock according to IEEE 1588-2008 / IEEE C37.238-2011 Power Profile.	VEHZ3004
	TWX1 For testing traveling wave protection relays and fault locators. Transient signals and traveling wave pulses are automatically calculated. TWX1 ² is operated by RelaySimTest.	VEHZ1123
100 ○ 1	CPOL 2 polarity checker For checking a series of terminals for correct wiring. The signal can be injected into the primary side of a CT. Thus, the correct polarity of CT wiring can be included in the test.	VEHZ0702

 $^{^{1}\ \} Non-exhaustive\ list.\ For\ the\ complete\ list\ please\ visit\ our\ website: www.omicronenergy.com/cmc356$

Requires a CMC test set with NET-2 interface board and Test Universe 3.20 or higher.
 Wi-Fi is subjected to technical and legal constraints. For more information please contact your local OMICRON office or sales partner.

Overview of technical specifications¹

CMC 356

Current amplifier

Setting range	6-phase AC (L-N)	6 x 0 32 A
	3-phase AC (L-N)	3 x 0 64 A (Group A II B)
	1-phase AC (LL-LN)	1 x 0 128 A (Group A II B)
	DC (LL-LN)	1 x 0 ±180 A (Group A II B)
Power ²	6-phase AC (L-N)	6 x 430 VA typ. at 25 A
		6 x 250 W guar. at 20 A
	3-phase AC (L-N)	3 x 860 VA typ. at 50 A
		3 x 500 W guar. at 40 A
	1-phase AC (L-L-L-L)	1 x 1740 VA typ. at 25 A
		1 x 1100 W guar. at 20 A
	1400 (L 1000) (-phase AC -L-L-L) 3-phase AC (L-N) -phase AC (L-N) 0 30 40 50 60 output current / A
Accuracy ³		0.05 % rd.4 + 0.02 % rg.4 typ. 0.15 % rd. + 0.05 % rg. guar.
Distortion (THD	0.05 %	% typ., < 0.15 % guar.
Resolution	1 mA	
Max. compliand (L-N)/(L-L)/(L-L-	-	/ 70 Vpk / 140 Vpk

Amplifiers, general

Frequency	Range sine signals ⁶	10 1000 Hz
	Range harmonics /	Voltage: 10 3000 Hz ⁷
	interharmonics	Current: 10 1000 Hz
	Range transient signals	DC 3.1 kHz ⁷
	Accuracy / drift	±0.5 ppm / ±1 ppm
	Resolution	< 5 μHz
Phase	Resolution	0.001°
	Error at 50 / 60 Hz	Voltage: 0.02° typ., < 0.1° guar.
		Current: 0.05° typ., $< 0.2^{\circ}$ guar. ³
Bandwidth (-3 dB)		3.1 kHz

- The full technical specifications are available on request. All data specified are guaranteed, except where indicated otherwise. OMICRON guarantees the specified data for one year after factory calibration, within 23 °C ±5 °C / 73 °F ±10 °F in the frequency range from 10 to 100 Hz and after a warm-up phase > 25 minutes
- ² Typical AC values valid for inductive loads (for example, electromechanical relays)
- ³ Rload: 0 ... 0.5 Ω
- ⁴ rd. = reading, rg. = range
- 5 THD+N: Values at 50/60 Hz, > 1 A / 20 V with 20 kHz bandwidth
- 6 For current outputs amplitude derating at > 380 Hz
- ⁷ Amplitude derating at > 1000 Hz
- The ELT-1 hardware option turns the ten binary inputs into multi-functional analog AC and DC voltage measuring inputs and adds two DC measuring inputs (0 ... 10 V / 0 ... 20 mA) for transducer testing

Voltage amplifier

Setting range	4-phase AC (L-N)	4 x 0 300 V
	2-phase AC (L-L) DC (L-N)	2 x 0 600 V 4 x 0 ±300 V
Power ²	4-phase AC (L-N)	4 x 75 VA typ. at 100 300 V
	3-phase AC (L-N)	4 x 50 VA guar. at 85 300 V 3 x 100 VA typ. at 100 300 V
	1-phase AC (L-L)	3 x 85 VA guar. at 85 300 V 1 x 275 VA typ. at 200 600 V
		1 x 250 VA guar. at 200 600 V
	V/ (dx) 300 home (th) 200 home 100 home	1-phase AC (L-L)
	0 100	3-phase AC (L-N)
	ut p	4-phase AC (L-N)
	₽ 0 100 20	0 300 400 500 600

ŏ	Output voltage / V
Accuracy (at 0 300 V)	Error < 0.03 % rd. ⁴ + 0.01 % rg. ⁴ typ. Error < 0.08 % rd. + 0.02 % rg. guar.
Distortion (THD+N) 5	0.015 % typ., < 0.05 % guar.
Resolution	5 mV / 10 mV in range 150 V / 300 V
Ranges	150 V / 300 V

Low level outputs

Number of outputs	6 (12 with Option LLO-2)
Setting range	0 ±10 Vpk

Auxiliary DC supply

Voltage ranges / max.	0 264 VDC, 0.2 A
current	0 132 VDC, 0.4 A
	0 66 VDC, 0.8 A

Binary inputs

Number	10 (5 potential groups)
Trigger criteria	Toggling of potential-free contacts or DC voltage compared to threshold voltage
Ranges	20 V / 300 V If equipped with ELT-1 *: 100 mV / 1 V / 10 V / 100 V / 600 V
Sample rate	10 kHz (resolution 100 μs)

Binary outputs

Туре	4 relay 4 transistor
Relay break capacity AC	Vmax: 300 VAC / Imax: 8 A / Pmax: 2000 VA
Relay break capacity DC	Vmax: 300 VDC / Imax: 8 A / Pmax: 50 W





DC measuring inputs (If option ELT-1 is equipped 1)

Measuring range voltage	0 ±10 V
Measuring range current	0 ±1 mA, 0 ±20 mA

Analog AC + DC measuring inputs (If option ELT-1 is equipped 1,2)

Туре	AC + DC analog voltage inputs (current measurement with external current clamps or shunt resistors)
Number	10
Nominal input ranges (RMS values)	100 mV, 1 V, 10 V, 100 V, 600 V
Amplitude accuracy	Error < 0.06 % typ., < 0.15 % guar.

Time synchronization

Timing accuracy (voltage/ current)	IRIG-B synchroniza- tion with CMIRIG-B	Error < 1/< 5 μs typ., < 5/< 20 μs guar.	
	GPS synchronization with CMGPS 588	Error < 1/< 5 μs typ., < 5/< 20 μs guar.	
To external voltage	Reference signal on binary input 10: 15 70 Hz		
Precision Time Protocol (PTP)	IEEE 1588-2008 IEEE C37.238-2011 (P IEC/IEEE 61850-9-3 (U	•	

IEC 61850 GOOSE 3

Simulation / Publishing	Max. no. of mapped data attributes: 360 Max. no. of published GOOSE: 128
Subscription	Max. no. of mapped data attributes: 360 Max. no. of published GOOSE: 128
	Max. No. of published doose. 126

IEC 61850 Sampled Values (Publishing) ³

Specification	IEC 61850-9-2; IEC 61869-9 "9-2LE" DataSets
Max. number of SV streams	RelaySimTest: 4, Test Universe: 3

Power supply

Nominal input voltage	100 – 240 VAC, 1-phase (50/60 Hz)
-----------------------	-----------------------------------

- ¹ The ELT-1 hardware option turns the ten binary inputs into multifunctional analog AC and DC voltage measuring inputs and adds two DC measuring inputs (0 ... 10 V / 0 ... 20 mA) for transducer testing
- DC measuring inputs (0 ... 10 V / 0 ... 20 mA) for transducer testing

 ² Up to three inputs can be used for measuring RMS values, frequency, and phase angle without the EnerLyzer software license. Full functionality requires EnerLyzer software license
- ³ The GOOSE and Sampled Values functionality require software licences for the respective configuration modules
- For an operational temperature above +30 °C /+86 °F a duty cycle of down to 50 % may apply

Environmental conditions

Operation temperature 4	0 +50 °C / +32 +122 °F
Storage temperature	-25 +70 °C / -13 +158 °F
Humidity range	Relative humidity 5 95 %, non- condensing
Vibration	IEC 60068-2-6 (20 m/s2 at 10 150 Hz)
Shock	IEC 60068-2-27 (15 g/11 ms half-sine)

Equipment reliability

_		_	_			
F	NΛ	c	F	m	icci	ini

EMC Emission	
International / Europe	IEC/EN 61326-1,EN 55032/CISPR 32
	(Class A), IEC/EN 61000-3-2/3
North America	47 CFR 15 Subpart B (Class A) of FCC
EMC Immunity	
International / Europe	IEC/EN 61326-1, IEC/EN 61000-6-5,
	IEC/EN 61000-6-4
Safety	
International / Europe	IEC/EN 61010-1, IEC/EN 61010-2-030
North America	UL 61010-1, UL 61010-2-030,
	CAN/CSA-C22.2 No. 61010-1,
	CAN/CSA-C22.2 No. 61010-2-030
Mechanical tests	
International / Europe	IEC 60068-2-6 (20 m/s2 at 10 150 Hz),
	IEC 60068-2-27 (15 g/11 ms half-sine)

Miscellaneous

Weight	16.8 kg / 37.0 lbs
Dimensions (W x H x D, without handle)	450 x 145 x 390 mm / 17.7 x 5.7 x 15.4 in
PC connection	2 PoE (Power over Ethernet Ethernet) ports USB Type-B port (PC) USB Type-A port (optional Wi-Fi adapter for wireless control)

Certifications

Developed and manufactured under an ISO 9001 registered system



We create customer value through ...

Quality -

Innovation -





... a product portfolio geared to my needs

Superior reliability through up to



hours burn-in tests before delivery

More than



developers

keep our solutions up-to-date

routine testing of all test set components



standards

More than

Save up to



of our annual sales gets reinvested in research and development

ISO 9001 TÜV & EMAS ISO 4001 **OHSAS 18001**

international standards





testing time through templates, and automation

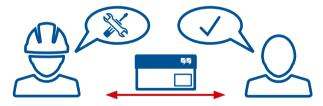


— Support —

247

Professional technical support at any time





Cost-effective and straight-forward repair and calibration



offices worldwide for local contact and support

— Knowledge —

More than



Academy and numerous hands-on trainings per year

Frequent OMICRON hosted user meetings, seminars and

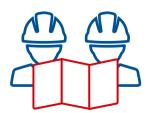
conferences





to thousands of technical papers and application notes





Extensive expertise in consulting, testing and diagnostics

OMICRON is an international company serving the electrical power industry with innovative testing and diagnostic solutions. The application of OMICRON products allows users to assess the condition of the primary and secondary equipment on their systems with complete confidence. Services offered in the area of consulting, commissioning, testing, diagnosis and training make the product range complete.

Customers in more than 160 countries rely on the company's ability to supply leading-edge technology of excellent quality. Service centers on all continents provide a broad base of knowledge and extraordinary customer support. All of this together with our strong network of sales partners is what has made our company a market leader in the electrical power industry.

The following publications provide further information on the solutions described in this brochure:







Product catalog

RelaySimTest

ADMO

For more information, additional literature, and detailed contact information of our worldwide offices please visit our website.